

High Performance Liquid Chromatograph

## Nexera lite inert



# Nexera lite inert

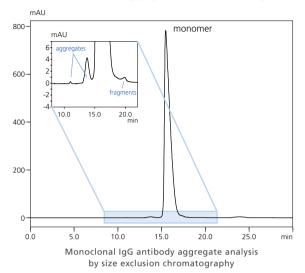
The analysis of proteins such as antibody drugs requires careful operation because a high-salt mobile phase sometimes corrodes the system. In addition, the adsorption of proteins to metal surfaces often results in poor chromatographic performance.

Nexera lite inert is a robust HPLC system that eliminates the risk of corrosion by high-salt mobile phases and sample adsorption onto metal surfaces. It improves the data quality of protein analysis in biological samples with superior reproducibility, without any special considerations for stable and long-term use.



### Improved Data Reliability by Preventing System Corrosion by Halogenic Salt

Aggregates of antibody drugs show immunogenicity and cause a decrease in purification efficiency and production. Therefore, an aggregation test is one of the most critical evaluations when manufacturing biopharmaceuticals and controlling their quality. However, a metal-free LC system is required for good repeatability over a long time due to high-concentration, salt-containing mobile phases such as Sodium chloride. With no metal material in the flow path, Nexera lite inert provides stable aggregate assay results with good repeatability.



### **Analytical Conditions**

Mobile phase: 0.2 mol/L Potassium phosphate buffer

containing 0.25 mol/L Potassium chloride (pH 6.2)

Flow rate: 0.5 mL/min

Column: TSKgel G3000SWXL

(300 mm×7.8 mml.D., 5 μm)

Column temp.: Ambient Detection: UV, 280 nm



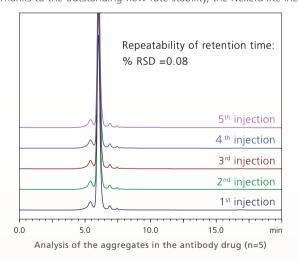


Stainless-steel pump

Corrosion resistance test results of pump heads

### Superior Retention Time Stability by Highly Accurate Solvent Delivery

Thanks to the outstanding flow-rate stability, the Nexera lite inert provides excellent retention time repeatability.



### **Analytical Conditions**

Mobile phase: 0.1 mol/L Potassium phosphate buffer

(pH 7.0) containing 0.2 mol/LSodium

chloride aq.

Flow Rate: 0.5 mL/min

Column: Shim-pack Bio Diol

(300 mm×4.6 mm I.D., 5 μm)

Column temp.: 25°C Detection: UV, 280 nm

### Real-Time Monitoring of Mobile Phase pH

In ion exchange or size exclusion chromatography, the pH of the mobile phase sometimes affects the separation of compounds. The pH Monitor, pHM-40, continuously monitors and records the pH of the mobile phase. The pH and detector chromatograms are saved within the same data file and can be overlapped, ensuring efficient data traceability.





# Comprehensive Solution for Increasing Bioseparation Efficiency

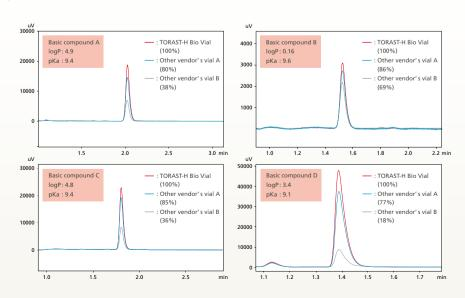
Adsorption of biomolecules can occur not only within instruments, but also in vials, columns, and other equipment used during sample preparation. Shimadzu offers support for resolving such issues with products that feature unique technologies for inhibiting adsorption.



# State-of-the-Art Technology for Inhibiting Adsorption and Increasing Recovery Rates

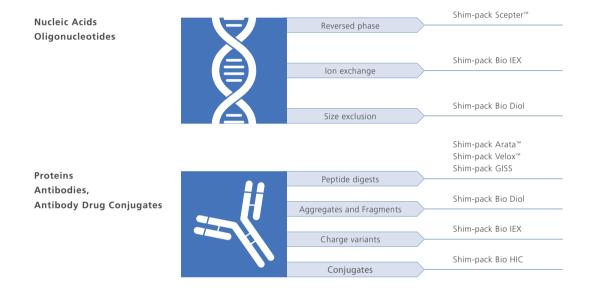
### TORAST™-H Bio Vial

Compounds are most likely to adsorb to vials they contact the longest. TORAST-H Bio vials offer exceptional resistance to adsorption by biomolecules, which helps maximize recovery rates from valuable samples and increase sensitivity for analyzing trace components.



# Selecting Analytical Columns Based on Target Components and Objectives Shim-pack™ Series Columns

Shimadzu offers columns optimized for variety of separation modes to analyze biomolecules, such as proteins, peptides and nucleic acids.



### **Specifications**

### System Controllers







	SCL-40	CBM-40	CBM-40lite
Monitors	Touch panel LabSolutions™ Web monitor	LabSolutions Web monitor	LabSolutions Web monitor
Connectable unit	Solvent delivery unit: Max. 4, Autosampler: 1, Column oven: Max. 4, Detector: Max. 2, etc.		
Number of connectable units	8 (Excluding built-in solvent delivery unit)		
Event input/output	Input: 1, output: 2		
Analog board	Up to 2 channels (option)	Up to 2 channels (option)	
Communication	Ethernet		
Reservoir tray	Built-in —		-
Dimensions [mm], weight	W 260 × D 500 × H 140, 6 kg	W 260 × D 500 × H 72, 5 kg	_
Operating temperature range	4 to 35 °C		
Power supply	AC 100 to 240 V, 50 VA, 50/60 Hz  Supplied from solvent delivery unit		

### Solvent Delivery Unit



	<u> </u>	1
L	_C-40i	

	LC-40i	
Pumping method	Serial-type double plunger	
Allowable maximum pressure	$Water: 30 \ MPa \ (\leq 4.0000 \ mL/min)$ $Organic \ solvents: 22MPa \ (\leq 4.0000 \ mL/min)$ $Water \ and \ Organic \ Solvents: 15 \ MPa \ (4.0001 \ to 5.0000 \ mL/min)$	
Flow rate setting range	0.0001 to 5.0000 mL/min	
Flow rate accuracy	$\pm 2\%$ or $\pm 2~\mu L/min$ Whichever is greater (Specified conditions)	
Flow rate precision	≤ 0.06% RSD or 0.02 minSD Whichever is greater	
Gradient mode	High-pressure gradient (2 or 3 solvents) Low-pressure gradient (4 solvents)	
Gradient range of set concentrations	0 to 100% (0.1% step)	
Gradient concentration accuracy	HPGE: ±1.0% (1 mL/min, 10 MPa, water / caffein aq.) LPGE: ±1.0% (1 mL/min, 10 MPa, water / caffein aq.)	
Wetted materials	PEEK, ruby, sapphire, Perfluoroelastomer, high molecular weight polyethylene	
Available pH range	1 to 14	
Automatic rinsing kit	Optional	
Degassing unit	1 unit connectable	
Dimensions [mm], weight	W 260 × D 500 × H 140 mm, 10 kg	
Operating temperature range	4 to 35°C	
Power supply	AC 100V to 240V, 150 VA, 50/60 Hz	

### **Degassing Units**



	DGU-403	DGU-405
Number of degassed solvents	3	5
Wetted materials	PEEK, PTFE	
Degassed flow line capacity	400 μL/1 line	
Dimensions [mm], weight	W 260 × D 500 × H 72, 4 kg	
Operating temperature range	4 to 35 °C	
Power supply	Supplied from solvent delivery unit	

### Autosamplers



SIL-20AC

	SIL-20AC (with inert kit)	SIL-20A (with inert kit)
Injection method	Total-volume injection, Variable injection volume (No sample loss by injection)	
Allowable maximum pressure	Inert kit : 20.0 MPa (Water Solvent) , 14.7 MPa (Organic Solvent) Inert kit with optional expansion 500 µL sample loop : 20.0 MPa (Water Solvent), 9.8 MPa (Organic Solvent)	
Injection volume	0.1 to 50 $\mu$ L (standard), 0.1 to 500 $\mu$ L (optional) (0.1 to 0.9 $\mu$ L : 0.1 $\mu$ L step, 1 to 500 $\mu$ L : 1 $\mu$ L step)	
Injection volume accuracy	≤ ±1% (50 µL injection, n=10)	
Samples for processing	175 (1 mL sample vial), 105 (1.5 mL sample vial), 50 (4mL sample vial) 192 (microtiter plate 96 well × 2 plates), 768 (microtiter plate 384 well × 2 plates)	
Injection volume repeatability	RSD ≤ 0.3% (10 µL injection)	
Carryover	≤ 0.005% (under specified conditions)	
Sample cooler	Standard equipment	_
Sample cooler temperature accuracy	C model : $\pm 3$ °C (microtiter plate and deep well plate cannot be cooled $\leq \pm 6$ °C, 1 °C.)	_
Wetted materials	PEEK, PEEK blend, Ceramic	
Available pH range	1 to 14	
Dimensions [mm], weight	W 260 × D 500 × H 415 mm, 27 kg	W 260 × D 509 × H 415 mm, 30 kg
Operating temperature range	4 to 35 °C	
Power supply	AC 100 to 240 V, 180 VA, 50/60 Hz	

### Column Ovens



CTO-40C CTO-40S

	CTO-40C	CTO-40S
Temperature control type	Forced air circulation	
Cooling method	Electronic cooling	
Temperature control range	Room temperature –10 °C to 100 °C	Room temperature –10 °C to 85 °C
Temperature accuracy	± 0.5 °C	± 0.8 °C
Temperature precision	± 0.05 °C	± 0.1 °C
Containable column size and number	Up to 250 mm L. column × 6 or 300 mm L. column × 3	Up to 100 mm L. column × 6 or 300 mm L. column × 3
Dimensions [mm], weight	W 260 × D 500 × H 415, 21 kg	W 130 × D 500 × H 553, 15 kg
Operating temperature range	4 to 35°C	
Power supply	AC 100 to 120 V / 220 to 240 V (Automatic switching), 400 VA, 50/60 Hz	AC 100 to 240 V, 300 VA, 50/60 Hz

### **UV-Vis Detectors**



SPD-40V

	SPD-40	SPD-40V
Light source	Deuterium (D₂) lamp	Deuterium (D2) lamp, tungsten lamp
Wavelength range	190 to 700 nm	190 to 1000 nm
Bandwidth	8 1	nm
Wavelength accuracy	≤ ±1	nm
Wavelength repeatability	≤ ±0.	1 nm
Drift*	$\leq$ 0.1 × 10 <sup>-3</sup> AU/h (under sp	ecified conditions, typically)
Noise*	≦5.0 × 10 <sup>-6</sup> AU (unde	r specified conditions)
Linearity*	2.5 AU (under specifie	d conditions, typically)
Recommended flow cell	Inert cell (optical path length: 10 mm, cell volume: 12 µL, equipped with temperature control function)  Materials of wetted parts: PEEK, PFA, quartz	
Sampling rate	Max. 100 Hz (Single wavelength mode)	
Cell temperature control range	19 to 50 °C, 1 °C step	
Optional flow cell	UHPLC inert cell (optical path length: 10 mm, cell volume: 8 μL, equipped with temperature control function) Low-diffusion inert cell (optical path length: 5 mm, cell volume: 2.5 μL, equipped with temperature control function) Inert cell (optical path length: 10 mm, cell volume: 12 μL, equipped with temperature control function)	
Available pH range	1 to 13 (Cell quartz might be damaged by a mobile phase of pH>10.)	
Dimensions [mm], weight	W 260 × D 500 ×	H 140 mm, 11 kg
Operating temperature range	4 to 3	35 °C
Power supply	AC 100 to 240 V, 150 VA, 50/60 Hz	

<sup>\*</sup>when using inert flow cell for UHPLC analysis

### **PDA** Detector



	SPD-M40	
Light source	Deuterium (D2) lamp, tungsten lamp	
Number of diode elements	1024	
Wavelength range	190 to 800 nm	
Wavelength accuracy	≤ ±1 nm	
Wavelength repeatability	≤ ±0.1 nm	
Slit width	1.2 nm, 8 nm	
Spectral resolution	≤ ±1.4 nm	
Drift*	≦0.4×10 <sup>-3</sup> AU/h (under specified conditions, typically)	
Noise*	≦6.0×10⁻⁶ AU (under specified conditions)	
Linearity*	2.5 AU (under specified conditions, typically)	
Recommended flow cell	Inert cell (optical path length: 10 mm, cell volume: 12 μL, equipped with temperature control function)  Materials of wetted parts: PEEK, PFA, quartz	
Sampling rate	Max. 100 Hz (Single wavelength mode)	
Cell temperature control range	19 to 50 °C, 1 °C step	
Optional flow cell	UHPLC inert cell (optical path length: 10 mm, cell volume: 8 µL, equipped with temperature control function Low-diffusion inert cell (optical path length: 5 mm, cell volume: 2.5 µL, equipped with temperature control function Inert cell (optical path length: 10 mm, cell volume: 12 µL, equipped with temperature control function	
Available pH range	1 to 13 (Cell quartz might be damaged by a mobile phase of pH>10.)	
Dimensions [mm], weight	W 260 × D 500 × H 140 mm, 10 kg	
Operating temperature range	4 to 35 ℃	
Power supply	AC 100 to 240 V, 180 VA, 50/60 Hz	

<sup>\*</sup>when using inert flow cell for UHPLC analysis

### pH monitor



pHM-40

	pHM-40
Available pH range	1 to 14
Precision	pH ±0.1 (under specified conditions)
Drift	pH ±0.1/10 h (under specified conditions)
Maximum flow rate	10 mL/min
Allowable maximum pressure	0.1 MPa
Cell volume	approx. 80 μL
Available liquid temperature	4 to 60 °C
Wetted materials	glass, PEEK, PCTFE, silicon
Calibration point	1 to 5 point is settable.
Dimensions [mm], weight	W 130 × D 393 × H 206, 6 kg
Power supply	DC 5 V, 5 VA

Nexera and LabSolutions are trademarks of Shimadzu Corporation or its affiliated companies in Japan and/or other countries.



**Shimadzu Corporation** www.shimadzu.com/an/

For Research Use Only. Not for use in diagnostic procedures.

This publication may contain references to products that are not available in your country. Please contact us to check the availability of these products in your country.

Company names, products/service names and logos used in this publication are trademarks and trade names of Shimadzu Corporation, its subsidiaries or its affiliates, whether or not they are used with trademark symbol "TM" or "®".

Third-party trademarks and trade names may be used in this publication to refer to either the entities or their products/services, whether or not they are used with trademark symbol "TM" or "®".

Shimadzu disclaims any proprietary interest in trademarks and trade names other than its own.

The contents of this publication are provided to you "as is" without warranty of any kind, and are subject to change without notice. Shimadzu does not assume any responsibility or liability for any damage, whether direct or indirect, relating to the use of this publication.