Multi-Analyte Quantitation Software

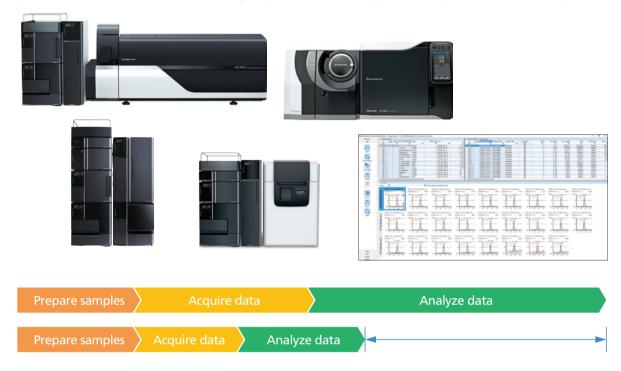
# LabSolutions Insight



# LabSolutions Insight™

## Faster Data Review for Dramatically Higher Productivity

Mass spectrometry laboratories can acquire thousands of chromatograms per day. Insight provides tools to streamline data review and focus on the chromatograms that need critical attention. Insight automatically applies your peak detection criteria to data and flags any deviations, allowing you to analyze data more efficiently.



Reduce your data review bottleneck with Insight's customizable review screens and automated QA/QC flagging. Combined with Shimadzu's ultra-high-speed acquisition, a complete solution is offered to the high-throughput mass spectrometry laboratory.

By using LabSolutions Insight with Shimadzu's GC/MS (/MS) and LC/MS (/MS), the time needed to acquire and analyze data can be significantly shortened and quality data can be easily created.

Furthermore, by using a combination of databases and application-specific method packages, you can easily perform measurement and data analysis without optimizing analysis conditions.

Lastly, LabSolutions Insight can be equipped with a wide range of options, such as compound identification workflows, peak detection using AI, and special software that enables compliance with environmental regulations.

#### Intuitive Operation

An easy-to-use and configurable interface allows new users to be productive quickly.

# Automated QA/QC Flagging and Peak Comparison

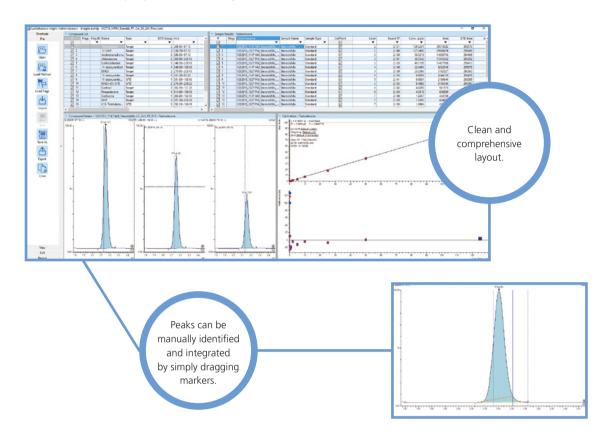
Insight contains multiple QA/QC flagging criteria for retention times, reference ion ratios, concentration limits, and more. Compare all peaks against a reference peak or reference ions.

# **)** Data Integrity

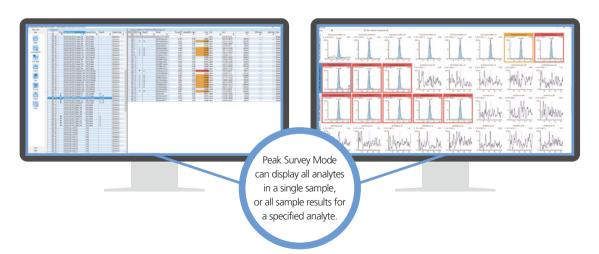
LabSolutions Insight is compatible with LabSolutions™ DB, enabling traceability, audit trail, and user management capabilities.

# **Intuitive Operation**

Create custom configurations accommodating your unique requirements. Generate intuitive and meaningful reports, reduce costs, and improve the efficiency of your data processing environment.



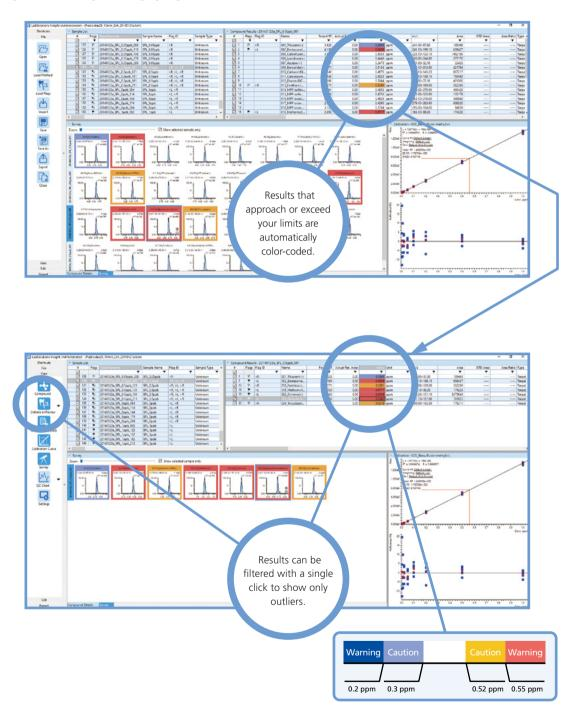
Configurable layouts can be displayed on multiple monitors. Switching quickly between sample centric and compound centric views enables analysts to work according to their preference.



# Automated QA/QC Flagging and Peak Comparison

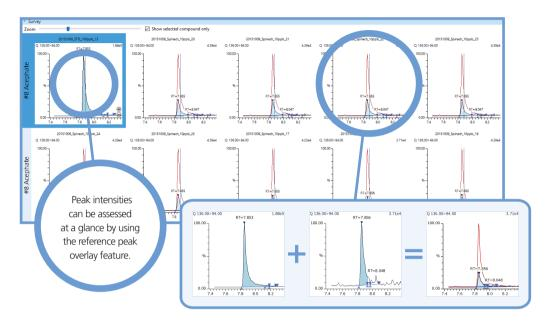
## Highlight Peaks According to Your Limits

Insight contains over 75 user-controlled QA/QC flagging criteria for retention times, reference ion ratios, concentration limits, and more. Configurable color-coding enables highlighting results that are near or outside of limits.



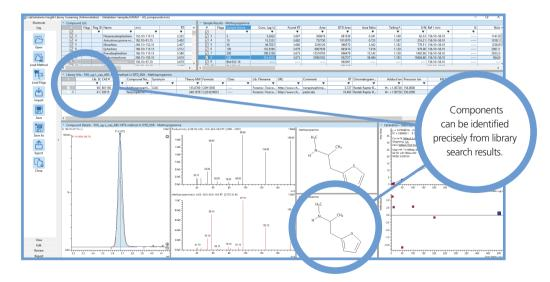
#### Peak Data Comparison

Insight allows the user to view many chromatograms at once. To make data review easier, each chromatogram can be overlaid with a reference peak, such as the reference ion chromatogram or a low-level standard.



# MS/MS Libraries and Compound Identification

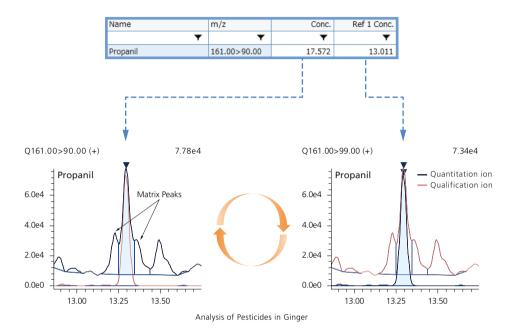
Optional LabSolutions Insight Library Screening software\* offers MS/MS library search capabilities. Instrument parameters and MS/MS library spectra are available to deliver faster data acquisition, higher data quality, and enhanced identification. In addition, LabSolutions Insight Library Screening software offers easy viewing of your compounds of interest, including structural information, retention time, and library similarity score.



<sup>\*</sup>By checking the library search result, you can quickly identify the compound.

#### Easily Control of Quantitation and Reference Ions

Analysts can update retention times and reference ion ratios quickly and easily from a single standard or a group of standards. It is also easy to reassign quantitation ions as needed for method development purposes or because of unexpected matrix interferences.

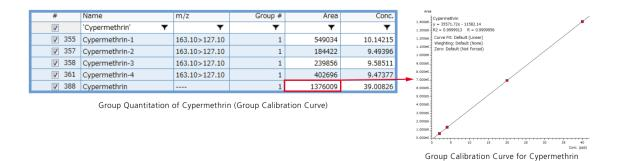


#### Concentration Summation for Isomers

Some methods require the summation of multiple peaks to be reported as a single value. Insight easily allows compound grouping, as in the case of pesticide isomers below.

| #           | Name                | m/z           | Group # | Area    | Conc.     |
|-------------|---------------------|---------------|---------|---------|-----------|
| <b>V</b>    | 'BHC' ▼             | ▼             | ▼       | ▼       | ▼         |
| <b>▼</b> 49 | alpha-BHC           | 180.90>144.90 | 2       | 1990616 | 9.72734   |
| <b>▽</b> 61 | beta-BHC            | 180.90>144.90 | 2       | 1588946 | 174.79865 |
| ▼ 68        | gamma-BHC (Lindane) | 180.90>144.90 | 2       | 1733257 | 9.61008   |
| ▼ 84        | delta-BHC           | 180.90>144.90 | 2       | 996980  | 9.81085   |
| ▼ 389       | BHC                 |               | 2       | 6309799 | 203.94692 |

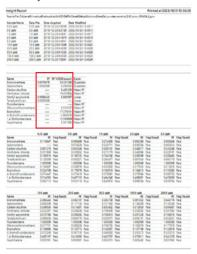
Group Quantitation of  $\alpha,\beta,\gamma,$  and  $\delta\textsc{-BHC}$  (Concentration Sum)




#### Compliance with Environmental Regulations

The U.S. Environmental Protection Agency (EPA) has announced testing methods for the analysis of toxic substances in the environment. However, implementation of accurate analyses requires accurate control of the validity of the calibration curves and the recovery rates for example. LabSolutions Insight performs the data processing and outputting of reports required for accurate control, enabling compliance with these testing methods.

#### Validity of calibration curves



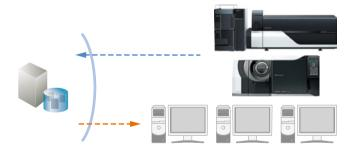
#### Calculation of recovery rates



\*Separately available environmental software must be purchased.

#### Data Integrity

LabSolutions Insight is compatible with LabSolutions DB, enabling traceability, audit trail, data management, and user management capabilities.



#### **Database Security**

Compliance with 21 CFR Part 11 type regulations in a GxP environment requires that data be authenticated and secure. Insight is compatible with LabSolutions DB/CS to facilitate these tasks.

#### Management of Records

LabSolutions Insight and LabSolutions DB/CS enable compliance with regulations regarding user login, assignment of user rights, and accessibility to data.

You can also login to LabSolutions Insight using your Windows® account.

#### **Easily Understood Audit Trails**

The new workflow offered by LabSolutions Insight manages all information related to data analysis as a single file, resulting in simple and easy-to-understand audit trail functionality.

#### Conditions

Operating system: Microsoft® Windows® 10 Professional/Microsoft® Windows® 11 Professional Workstation software:GCMSsolution™ Ver. 4.54 or later

LabSolutions LCMS Ver. 5.123 or later LabSolutions GCMS Ver.5.125 or later LabSolutions DB LCMS Ver.6.123 or later LabSolutions DB GCMS Ver. 6.125 or later LabSolutions CS Ver. 6.122 or later

#### **Compatible Models**

GCMS-TQ™ series, GCMS-QP series LCMS-9050, LCMS-9030, LCMS-8060(NX), LCMS-8050, LCMS-8045, LCMS-8040, LCMS-8030, LCMS-2050, LCMS-2020

LabSolutions Insight, LabSolutions, GCMS-TQ and GCMSsolution are trademarks of Shimadzu Corporation or its affiliated companies in Japan and/or other countries. Microsoft and Windows are either registered trademarks or trademarks of Microsoft Corporation in the United States and/or other countries



**Shimadzu Corporation** www.shimadzu.com/an/

For Research Use Only. Not for use in diagnostic procedures.
This publication may contain references to products that are not available in your country. Please contact us to check the availability of

This publication may contain references to products that are not available in your country. Pease contact us to check the availability of these products in your country.

Company names, products/service names and logos used in this publication are trademarks and trade names of Shimadzu Corporation, its subsidiaries or its affiliates, whether or not they are used with trademark symbol "TM" or "®".

Third-party trademarks and trade names may be used in this publication to refer to either the entities or their products/services, whether or not they are used with trademark symbol "TM" or "®".

Shimadzu disclaims any proprietary interest in trademarks and trade names other than its own.

The contents of this publication are provided to you "as is" without warranty of any kind, and are subject to change without notice. Shimadzu does not assume any responsibility or liability for any damage, whether direct or indirect, relating to the use of this publication.