

## Chromatography columns and consumables Pharma workflow solutions

thermo scientific

## **Complete pharma workflow solutions**

For pharma scientists pursuing great understanding of quality control and impurity regulation the correct workflow selection – from when the sample enters the lab until the sample is analyzed – can be imperative for their results. We strive to create a better understanding of how to compose an optimal workflow allowing scientists to improve their method and resolve more, even save time and solvent, while staying within government regulations. The workflows in this brochure represent a fraction of available solutions from Thermo Fisher Scientific.

For more information or other workflows, please contact us.

#### **Discovery DMPK**

- Note: Thermo Scientific<sup>™</sup> HyperSep<sup>™</sup> protein precipitation plates
- Note: Thermo Scientific™ Accucore™ (U)HPLC columns
- Thermo Scientific<sup>™</sup> Acclaim<sup>™</sup> C18 (U)HPLC columns
- Nermo Scientific<sup>™</sup> Titan3<sup>™</sup> syringes
- ♦ Thermo Scientific<sup>™</sup> WebSeal<sup>™</sup> well plates and mats

#### **Development DMPK/Pre-clinical**

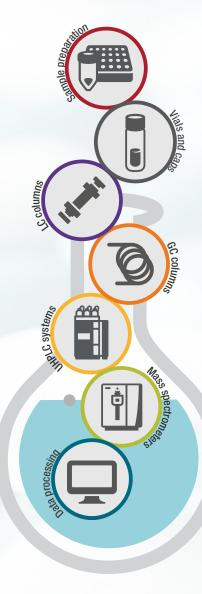
- ♦ Thermo Scientific<sup>™</sup> SOLA<sup>™</sup>/SOLAµ SPE plates and cartridges
- ♦ Thermo Scientific<sup>™</sup> HyperSep<sup>™</sup> SPE cartridges and plates
- Accucore (U)HPLC columns
- ♦ Thermo Scientific<sup>™</sup> Hypersil GOLD<sup>™</sup> (U)HPLC columns
- WebSeal well plates and mats

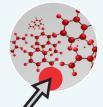
#### Clinical

- SOLA/SOLAµ SPE plates and cartridges
- Accucore (U)HPLC columns
- Hypersil GOLD (U)HPLC columns
- WebSeal well plates and mats

#### QA/QC

- Accucore (U)HPLC columns
- Hypersil GOLD (U)HPLC columns
- ♦ Thermo Scientific<sup>™</sup> TraceGOLD<sup>™</sup> GC columns
- Titan3 syringe syringes
- Thermo Scientific<sup>™</sup> SureSTART<sup>™</sup> vials and caps





Want to make sure you choose the right columns? Use our selection guide



Want to make sure you choose the right vial for your analysis? Use our SureSTART selection guide

## Contents

#### Pharma workflow solutions

Nitrosamine workflow		4
	Ibuprofen workflow	5
	Cepha antibiotics workflow	6
	Solvent residue workflow	7
Lea	arn how to modernize your method	8
Fea	atured products	
	HPLC columns and accessories	9
	GC columns	11
	GC accessories	12
	Vials and caps	13

## Nitrosamine workflow

# Great peak capacity method on Acclaim PA2 columns

A rapid, highly selective, and sensitive method was developed using Thermo Scientific<sup>™</sup> Acclaim<sup>™</sup> Polar Advantage II (PA2) column, Thermo Scientific<sup>™</sup> Vanquish<sup>™</sup> Horizon UHPLC system, and the Thermo Scientific<sup>™</sup> Orbitrap Exploris<sup>™</sup> 120 mass spectrometer for detection and quantitation of nine nitrosamines in commercially available ranitidine drug products. By combining the robust and reproducible chromatography with the 120,000 mass resolving power, fast scanning speed, and sub-ppm mass accuracy of the Orbitrap Exploris 120 system, the resultant method can provide reliable and confident quantitation of nine nitrosamine impurities that meet the September 2020 U.S. FDA regulatory acceptance limits.

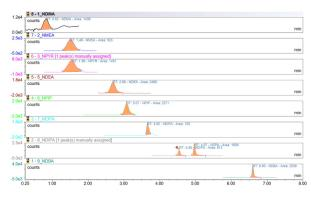


Figure 1. XIC of quantitation ion of nitrosamine impurities in 0.5 ng/mL check standard at a mass tolerance setting of 3 ppm

<u>Application note:</u> HRAM liquid chromatography mass spectrometry (LC-MS) method for the determination of nitrosamine impurities in drugs

#### Workflow solution

Thermo Scientific instruments	Cat. no.
Vanguish Horizon UHPLC system	IQLAAAG-
	AFAPUMZZZ
Orbitrap Exploris 120 mass spectrometer	BRE725531
Thermo Scientific columns and guard columns	Cat. no.
Acclaim PA2 column	<u>068990</u>
Acclaim PA2 guard cartridge	069692
Thermo Scientific™ Acclaim™ guard holder and coupler	069707
Thermo Scientific vials and caps	Cat. no.
Thermo Scientific <sup>™</sup> SureSTART <sup>™</sup> 1.5 mL screw vial	6PSV9-TR1
Thermo Scientific™ SureSTART™ 9 mm screw cap	6PSC9ST1
This workflow includes the newest recommended products	

Find out more about nitrosamine impurity analysis



Acclaim PA2

column

Vanguish Horizon

UHPLC system

Confidently detect and quantify genotoxic impurities Nitrosamine impurities analysis solution guide

SureSTART

vial and cap

Orbitrap Exploris

120 mass spectrometer

Acclaim guard

holder and coupler



Featured nitrosamine solutions We're here for you each step of the way...



## Ibuprofen workflow

# Fast and reliable method on Accucore C18 columns

The Thermo Scientific<sup>™</sup> Accucore<sup>™</sup> C18 column demonstrates excellent performance for the analysis of ibuprofen with minimal peak tailing. The analytical results exceeded the specifications stated in the United States Pharmacopeia (USP) monograph and there was excellent reproducibility between runs. The Accucore C18 columns are therefore an excellent choice for the analysis of ibuprofen and valerophenone.

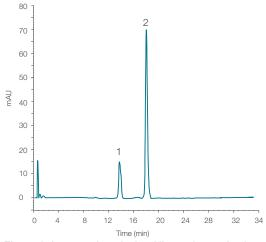


Figure 2. Improved analysis of ibuprofen and valerophenone using a Accucore C18 column

AppsLab library: Improved analysis of ibuprofen and valerophenone using Accucore C18 column

#### Workflow solution

Thermo Scientific instrument	Cat. no.
Thermo Scientific <sup>™</sup> Vanquish <sup>™</sup> Core HPLC system	<u>VQ-CORE-</u> QUAT-01
UV detector	
Thermo Scientific columns and guard columns	Cat. no.
Accucore C18 column	<u>17126-104630</u>
Accucore C18 guard cartridge	<u>17126-014005</u>
Thermo Scientific <sup>™</sup> Uniguard <sup>™</sup> direct-connection guard cartridge holder	<u>850-00</u>
Thermo Scientific vials and caps	Cat. no.
Thermo Scientific™ SureSTART™ 2 mL screw vial	6ASV9-1P
Thermo Scientific™ SureSTART™ 9 mm screw cap	6ASC9ST1
This workflow includes the newest recommended products	



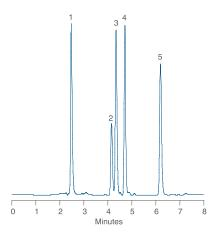


Want to make sure you choose the right vial for your analysis? Use our SureSTART selection guide

## Cepha antibiotics workflow

### Improved peakshape with Hypersil GOLD columns

Hypersil GOLD columns are exceptionally reproducible for reliable chromatography, column after column. This allows the user to be confident that assays developed with the Hypersil GOLD columns will be robust and stable for the life of the assay. Golden features of Hypersil GOLD is the outstanding peak shape that results in greater sensitivity. When peaks exhibit tailing, peak height is reduced, therefore compromising the sensitivity of the analysis. The highly symmetrical peaks provided by Hypersil GOLD columns enhance peak height and allow for optimised peak integration calculations. This can be particularly critical when low concentrations of an analyte are present, for example in an impurity assay.



#### Figure 3. Cepha antibiotics

**Brochure:** Hypersil GOLD HPLC columns. Outstanding peak shape for your separations



#### Workflow solution

Thermo Scientific instrument	Cat. no.
Vanquish Core HPLC system	<u>VQ-CORE-</u> <u>QUAT-01</u>
UV detector	
Thermo Scientific columns and guard columns	Cat. no.
Hypersil GOLD column	<u>25005-154630</u>
Hypersil GOLD guard cartridge	<u>25005-014001</u>
Uniguard direct-connection guard cartridge holder	<u>850-00</u>
Thermo Scientific vials and caps	Cat. no.
SureSTART 2 mL glass screw vial	6ASV9-1P
SureSTART 9 mm screw cap	6ASC9ST1
This workflow includes the newest recommended products	



Want to make sure you choose the right columns? Use our selection guide



## Solvent residue workflow

# Expected separations on TraceGOLD columns

Organic solvents are widely used in the synthesis of pharmaceutical products and cannot always be completely removed during the manufacturing processes. To ensure safety, final products are tested to assess whether the solvents used during the manufacturing processes have been efficiently removed or, if still present, their concentration is within the accepted limits. The Thermo Scientific<sup>™</sup> TraceGOLD<sup>™</sup> TG-624 column allowes to easily meet and exceed USP method resolution requirement (Rs ≥1.0), delivering expected chromatographic separation. And in pair with the Thermo Scientific<sup>™</sup> TraceGOLD<sup>™</sup> TG-WaxMS GC column the full requirement of the monograph is met.



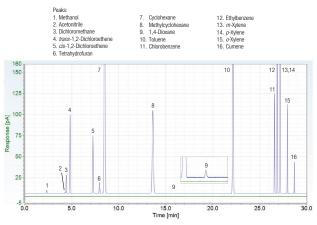


Figure 4. Comparison between Class 2A standard solution (blue) and acetylsalicylic solution (green). Criteria are met as no residual solvent peaks could be detected in the test sample.

Application note: Routine-grade performance of a new static headspace autosampler for the analysis of residual solvents according to USP <467> method

#### Workflow solution

Thermo Scientific instrument	Cat. no.
Thermo Scientific <sup>™</sup> TRACE <sup>™</sup> 1600 gas chromatograph with Thermo Scientific <sup>™</sup> TriPlus <sup>™</sup> system	<u>MI-148000-</u> <u>0001</u>
Thermo Scientific GC columns and guard columns	Cat. no.
TraceGOLD TG-624, TG-624SilMS GC columns	<u>26059-3390</u>
TraceGOLD TG-WaxMS GC column	26088-1430
Thermo Scientific™ GuardGOLD™ capillary column	26050-0532
Thermo Scientific GC accessories	Cat. no.
Thermo Scientific™ ferrule	290VA192
Thermo Scientific™ nut	<u>35050458</u>
Thermo Scientific <sup>™</sup> Super Clean <sup>™</sup> gas cartridge filter with base	<u>60180-830</u>
Super Clean gas cartridge filters	<u>60180-824</u>
Thermo Scientific vials and caps	Cat. no.
Thermo Scientific™ SureSTART™ 20 mL crimp vials	6ACV20-1R
Thermo Scientific™ SureSTART™ 20 mm crimp cap	6PBCC20-ST3
This workflow includes the newest recommended products	

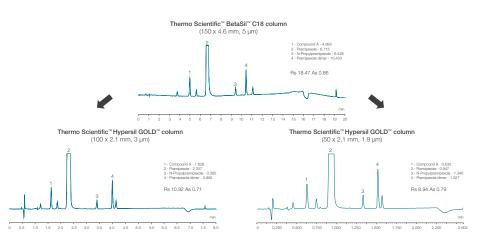


Want to make sure you choose the right vial for your analysis? Use our SureSTART selection guide

# Learn how to modernize your method

## Reduce time and solvent usage with newer technology columns

By modernizing an older USP monograph after the regulation provided in USP 621 you can reduce the run time and reduce solvent consumption greatly by migrating from a 5 µm to a 3 µm column. Moving to a UHPLC column will further increase time and solvent saving. The new US Pharmacopeia revision, due to release on December 1<sup>st</sup>, 2022, allows for modernization of both isocratic and gradient method. An example of the modernization of for organic impurities of Pramipexole dihydrochloride is shown below.



#### How to do the calculation

#### Moving from original method to improved HPLC technology

#### Calculate new flow

When changing the particle size and ID of your column, you will have to adjust for flow. This is done by this equation:

$$\mathsf{F}_2 = \mathsf{F}_1 \times \left[ \frac{(\mathsf{dc}_2^2 \times \mathsf{dp}_1)}{(\mathsf{dc}_1^2 \times \mathsf{dp}_2)} \right]$$

 $\begin{array}{l} F_1= \mbox{Old flow rate} \\ F_2= \mbox{New flow rate} \\ dc_1= \mbox{Inner diameter of column originally used} \\ dc_2= \mbox{Inner diameter of used column} \\ dp_1= \mbox{Particle size used in original method} \\ dp_2= \mbox{Particle size used in modernized method} \end{array}$ 

By simply entering in data in the equation we arrive at the new flow. For our selected column for modernization Thermo Scientific Hypersil GOLD C18 column, 3  $\mu$ m, 100 mm x 2.1 mm ID this will be:

$$F_{2} = 1.5 \frac{\text{mL}}{\text{min}} \times \left[ \frac{(2.1 \text{ mm ID}^{2} \times 5 \text{ } \mu\text{m})}{(4.6 \text{ mm ID}^{2} \times 3 \text{ } \mu\text{m})} \right] = 0.52 \text{ mL/min}$$

#### Calculate new gradient

When modernizing your method, it is important to adjust your gradient to the new run time of the method. This way we assure that separation remains as required. This is don by first calculating the new gradient time,  $t_{\rm G2}$ . Now we have  $t_{\rm G2}$  we can calculate out new times for our gradient.

$$\mathbf{t}_{\text{G2}} = \mathbf{t}_{\text{G1}} \times \left( \frac{(\text{F}_1)}{(\text{F}_2)} \right) \times \left[ \frac{(\text{L}_2 \times \text{dc}_2^2)}{(\text{L}_1 \times \text{dc}_1^2)} \right]$$

 $t_{G1} = 1$   $t_{G1} = New gradient time$   $F_1 = Old flow rate$  $F_2 = New flowrate$ 

 $L_1$ = Length of column originally used

L<sub>2</sub>= Length of used column

dc1= Inner diameter of column originally used

dc2= Inner diameter of used column

$$_{G2} = 1 \times \left(\frac{1.5 \text{ mL/min}}{0.52 \text{ mL/min}}\right) \times \left[\frac{(100 \text{ mm} \times 2.1 \text{ mm} \text{ ID}^2)}{(150 \text{ mm} \times 4.6 \text{ mm} \text{ ID}^2)}\right] = 0.4$$

#### Table 1. Calculation of new time for gradient

В,%	Time (min)	Delta t	New time (min)
40	0	-	0
80	15	15 - 0 = 15	Prior time + Delta t xtG2 = $0 + 15 \times 0.4 = 6$
40	15.1	15.1 - 15 = 0.1	Prior time + Delta t xtG2= 6 + 0.1 x 0.4 = 6.04
40	20	20 - 15.1 = 4.9	Prior time + Delta t xtG2 = 6.04 + 4.9 x 0.4 = 8

t

## **HPLC** columns and accessories

Cepha Ibuprofen antibiotics workflow workflow

#### Accucore C18 HPLC columns

Achieve fast, high-resolution separations at low backpressures using Accucore C18 LC columns. Rugged 2.6 µm solid-core particles ensure high efficiencies and enable compatibility with both HPLC and UHPLC platforms. The high bonded phase coverage provides optimal retention of a broad range of nonpolar analytes across multiple applications. Robust bonding technology and automated packing procedures ensure excellent reproducibility and long column lifetimes.

#### Hypersil GOLD HPLC columns


Achieve exceptional peak shape and resolution for your HPLC and LC-MS applications with Hypersil GOLD HPLC columns. These endcapped, ultrapure, silica-based columns deliver significant reduction in peak tailing using generic gradients with C18 selectivity. With their excellent resolution, efficiency, and sensitivity, Hypersil GOLD columns give you confidence in the accuracy and quality of your analytical data.

#### Uniguard direct-connection guard cartridge holders

Eliminate the requirement for extra fittings using Uniguard direct-connection guard cartridge holders. They are reusable, stainless-steel guard cartridge holders that attach directly to the analytical column inlet.

#### Accucore C18 columns

Format	Length (metric)	Particle size	Cat. no.		
HPLC column	100 mm	2.6 µm	<u>17126-104630</u>		
Guard cartridge (4/pk)	10 mm	2.6 µm	<u>17126-014005</u>		
Hypersil GOLD HPLC columns					
Format	Length (metric)	Particle size	Cat. no.		
HPLC column	150 mm	5 µm	<u>25005-154630</u>		
Guard cartridge (4/pk)	10 mm	5 µm	<u>25005-014001</u>		
Uniguard guard holder					
Uniguard direct-connection guard cartride	ge holder		<u>850-00</u>		







La and

## HPLC columns and accessories continued

Nitrosamine workflow

#### Acclaim Polar Advantage II (PA2) HPLC columns

Resolve polar and nonpolar compounds in a single run with Acclaim PA2 reversedphase columns. These high-efficiency, silica-based columns have a polar-embedded stationary phase that operates over a wider range of chromatographic conditions than possible with conventional reversed-phase stationary phases. Its unique chemistry provides enhanced hydrolytic stability from pH 1.5 to 10 with 100% aqueous mobile phases. The column exhibits selectivity that is complementary to conventional C18 columns and excellent peak shapes for both basic and acidic compounds.

#### Acclaim guard holder and coupler

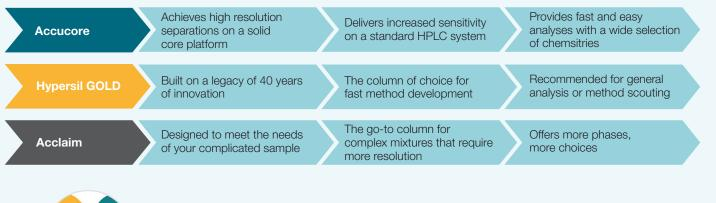
Use the Acclaim guard holder and coupler for your Acclaim guard columns. They can be purchased separately or as a kit.

### 7

#### Acclaim PA2 columns

Format	Length	Particle size	Cat. no.
HPLC column	100 mm	2.2 µm	<u>068990</u>
Guard cartridge (2/pk)	10 mm	5 µm	<u>069692</u>
Acclaim guard cartridge holder-couple	er kit V-2		<u>069707</u>

#### Which Thermo Scientific columns meets your separation needs?





10

U/HPLC columns optimized for your analytical performance Take a closer look





## GC columns

TraceGOLD TG-624 and TG-624SilMS GC columns

Analyze residual solvents, volatile organic compounds, alcohols, and oxygenates using TraceGOLD TG-624 and TG-624SiIMS GC columns. Both phases offer the low to mid polarity phase, 6% cyanopropylphenyl methypolysilozane.

#### TraceGOLD TG-WaxMS GC columns

Analyze FAMEs with excellent thermal stability using the TraceGOLD TG-WaxMS GC column.



Solvent residue

workflow

#### GuardGOLD guard columns

Protect your analytical column from damage and contamination from nonvolatile materials using the GuardGOLD capillary columns. The columns facilitate superior analytic performance and protect against column contamination caused by nonvolatile materials, extending the column lifetime. The GuardGOLD capillary columns also focus target analytes at the head of the analytical column, leading to better chromatographic peak shape. Highly deactivated to provide superior inertness, essential for analysis of active compounds, and high maximum operating temperature of 360° C.



#### TraceGOLD TG-624 and TG-624SilMS GC columns

Diameter	Film thickness	Length	Polarity	Temperature	Cat. no.	
0.32 mm	1.8 µm	30 m	Mid-polar	320° C	<u>26059-3390</u>	
TraceGOLD TG-WaxMS GC columns						
Diameter	Film thickness	Length	Polarity	Temperature	Cat. no.	
0.32 mm	0.25 µm	30 m	Mid-polar	240/260° C	<u>26088-1430</u>	
GuardGOLD guard columns						
Diameter		Length			Cat. no.	

5 m

	<u>f1</u>
and the	
R	

0.32 mm

Quality accessories designed to ensure success Learn more 26050-0532

## GC accessories

#### Super Clean gas cartridge filters

Ensure high-purity (99.9999% or 6.0 grade) output gas for optimal GC performance using Super Clean gas cartridge filters. The baseplates can be configured to individual user needs, and there is no contamination during cartridge change. Easy-to-use and cost-effective, Super Clean gas cartridge filters enable fast, tool-free replacement.

#### Ferrules and nuts

Use ferrules and nuts to ensure optimal performance. They are available in different materials of various dimension to accommodate a range of instruments, columns and applications.

#### Ferrules

Diameter	Material	Size	Cat. no.
0.1 to 32 mm	100% graphite	10	290GA139
Nuts for capillary GC columns	s connections		
Diameter	Material	Size	Cat. no.
Retaining nut	Stainless steel	5	<u>35050458</u>
Super Clean gas cartridge filt	ers		
Description		Size	
Gas cartridge filter kit with basepla	ate	1	<u>60180-830</u>
Gas cartridge filter (baseplate not i	ncluded)	1	60180-824



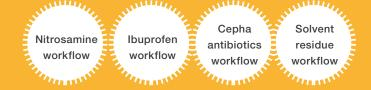
Quality accessories designed to ensure success Learn more







## Vials and caps



#### SureSTART 1.5 mL screw microvials and 9 mm caps

Choose SureSTART 1.5 mL total recovery glass screw top microvials, performance level 3, when you need to maximize the injection volume for <2 mL samples.

#### SureSTART 2 mL screw vials

Choose SureSTART 2 mL glass screw top vials, performance level 2, to ensure high quality data with an uninterrupted workflow in high-throughput applications using GC, HPLC/UHPLC, and single or triple quadrupole MS systems.

#### SureSTART 20 mL glass screw vials

Use SureSTART 20 mL glass crimp top headspace vials in your highthroughput volatile gas analyses. These headspace vials are made to withstand higher temperatures and internal pressures required for volatile gas analyses.

#### SureSTART 9 mm screw caps

Use SureSTART 9 mm screw caps with screw vials that have a 9 mm opening.

#### SureSTART 20 mm crimp caps

Use SureSTART 20 mm crimp caps with crimp vials that have a 20 mm opening, including our Thermo Scientific<sup>™</sup> SureSTART<sup>™</sup> 20 mL glass crimp top headspace vials.



#### SureSTART vials

Туре	Material	Diameter	Total volume	Usable volume	Cat. no.
Screw		0 mm y 20 mm	1.5 mL	1.1 mL	6PSV9-TR1
Screw	Clear glass	9 mm x 32 mm	2 mL	1.5 mL	6ASV9-1P
Crimp		20 mm x 75 mm	20 mL	18 mL	6ACV20-1R

#### SureSTART 9 mm screw caps

Septum	Closure material	Thickness	Closure size	Cat. no.
White silicone/red PTFE/Level 3	Blue polypropylene	1 mm	9 mm	6PSC9ST1
White silicone/red PTFE/Level 2	Blue polypropylene	1 mm	9 mm	6ASC9ST1

#### SureSTART 20 mm crimp cap

Septum	Closure material	Thickness	Closure size	Cat. no.
Blue silicone/clear PTFE; soft	Red aluminum/	3 mm	20 mm	6PBCC20-ST3
	magnetic tinplate			



13

### Chromatography columns and consumables

Available to order online **Click. Done!** 



A collaboration with Thermo Fisher Scientific gives you the collective power of technology, methods and workflows to serve a wider range of industries and applications – ensuring you and the communities you serve are completely confident in the results.

Ordering your chromatography and analytical science products from us is easier than ever. Once you have set up an online account, simply add your favorite chromatography consumables to your basket, check out online and have your items delivered straight to your door.

#### Key features of online ordering

- 24/7 track your order status and view invoices online
- Check order history and easily reorder your favorite products
- Buy all your Thermo Scientific consumables in one place
- eProcurement (B2B) connections available
- Generate a quote from the cart, or transfer your cart to colleagues so they can add products, review, or approve the order
- View account specific pricing and access web-only price promotions
- Educational resources available online with training courses and webinars for your applications



#### Workflow solutions for pharmaceutical impurity analysis Your roadmap on pharma quality

control and quality assurance analytical solutions



#### Enhance your capabilities Pharmaceutical applications compendium

#### Learn more at thermofisher.com/chromatographyconsumables

For Research Use Only. Not for use in diagnostic procedures. © 2022 Thermo Fisher Scientific Inc. All rights reserved. All trademarks are the property of Thermo Fisher Scientific Inc, or its subsidiaries unless specified. SilTite is the trademark of SGE Analytical Science Pty Ltd. This information is presented as an example of the capabilities of Thermo Fisher Scientific Inc. products. It is not intended to encourage use of these products in any manners that might infringe the intellectual property rights of others. Specifications, terms and pricing are subject to change. Not all products are available in all countries. Please consult your local sales representative for details. **BR001184-EM-EN 1022** 

### thermo scientific