



Contents

Customer Responsibilities	3
Change History	4
Related Manuals	4
Safety Notices	5
Safety Notice to Users	5
Technical Specifications	6
Site preparation	7
Environmental control	7
Space provision	8
On-Site Transit	9
Unpacking	10
Space Required	10
Unboxing	10
Tubing lengths	11
Copper Tubing	11

Customer Responsibilities

To ensure a successful and timely installation of your Peak generator, please refer to this set of requirements.

Correct site preparation is the first key step in ensuring that your generator and systems operate reliably over an extended lifetime.

This document is an information guide and checklist that outlines the requirements for your site.

It is essential your site meets the following specification prior to the installation date.

For details, see specific sections within this document

		The necessary spatial requirements are met.
		The correct environment is provided for the generator.
		Adequate exhaust ventilation is provided.
		The correct tubing lengths and diameters are used in relation to the distance from the instrument.
	n this	the Site requirements of your Peak generator as stated above and document could result in the unit underperforming and possible loss o
Please sig		low to confirm your compliance with the aforementioned
Once com from.	nplete	e please return to Peak Scientific, or whomever the unit was purchased
Return ad	ldress	ses can be found on the back page of this document.
Name:		Company:
Signed:_		Date:
Model:		Cust Salas Order No:

Change History

Rev.	Comment	Name	Date
1			
2			
3			
4			

Related Manuals

Document number	Manual name	Description
UM-NM18-45L	NM18-45L User Manual	Describes the operation of the generator and all
		service requirements. Supplied with the generator.
IG-NM18-45L	NM18-45L Installation Guide	Details the installation process of the generator. Supplied with the generator.

Safety Notices

Symbols

This manual uses the following symbols to highlight specific areas important to the safe and proper use of the Generator:



A **WARNING** notice denotes a hazard. It calls attention to an operating procedure, process or similar, which if not correctly performed or adhered to, could cause personal injury or in the worst case death. Do not proceed beyond a **WARNING** notice until the indicated conditions are fully understood or met.



A **CAUTION** notice denotes a hazard. It calls attention to an operating procedure, process or similar, which if not correctly performed or adhered to, could cause damage to the Generator or the application. Do not proceed beyond a **CAUTION** notice until the indicated conditions are fully understood or met.

Safety Notice to Users



This site preparation guide must be read thoroughly and understood before installation and operation of your Peak NM Generator. Incorrect preparation or use of the Generator in a manner not specified by Peak Scientific MAY impair the SAFETY provided by the equipment.



When handling, operating or preparing for installation, personnel must employ safe practices and observe all relevant local health and safety requirements and regulations. The attention of UK users is drawn to the Health and Safety at Work Act 1974.

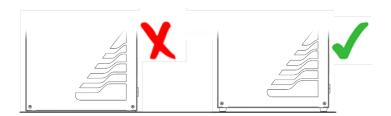
Technical Specifications

	NM18L	NM32L	NM45L
Max gas output flow	18 l/min	32 l/min	45 l/min
Maximum Pressure Drop Outlet Inlet	Input dependent		
Max pressure drop	8 psig		
Min inlet air requirement	50 l/min	90 I/min	135 l/min
Min/Max air inlet pressure	8.3-10 bar / 120-145 psi		
Dew Point	-40°C / -40°F		
Min/Max air operating temperature	5°C-30°C / 41°F-86°F		
Maximum relative humidity	70%		
Particles	<0.01µm		
Electrical requirements	None		
Dimensions (cm/ins) WxDxH	47x16x76 / 19x7x30		
Shipping Weight (kg/lbs)	18/39	18/39	20/44

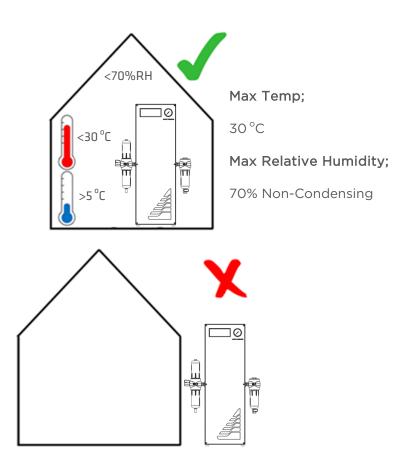
Site preparation

Environmental control

The generator must remain on its feet to allow air intake from the bottom of the generator.



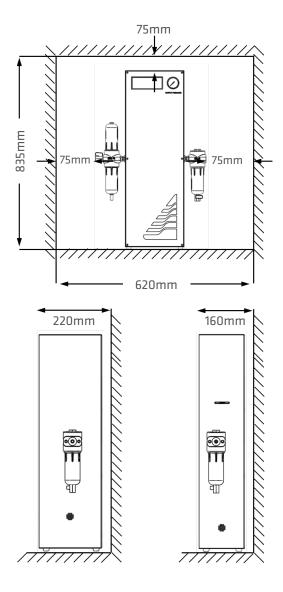
If the generator is stored in an enclosed space the environment must be controlled via an air conditioner or extraction fan.



Generator MUST NOT be stored or installed outside.

Space provision

The minimum space should be provided as follows....

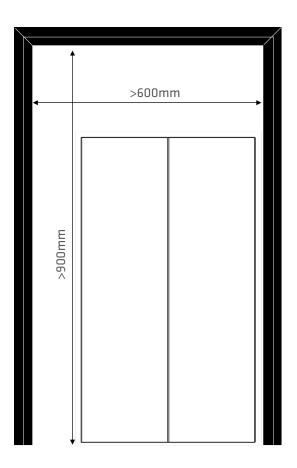


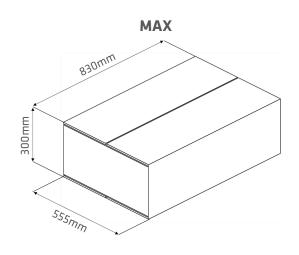


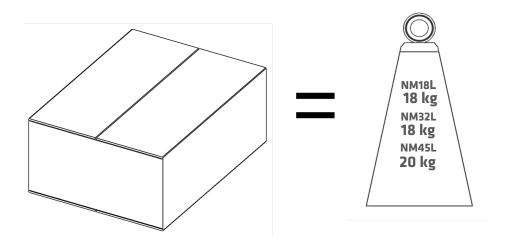
Failing to provide adequate cooling space around the generator may cause damage to the membranes. This will reduce service life and invalidate warranty.

On-Site Transit

When moving the generator in its shipping crate, doorways and other openings such as elevators must fit with the sizes in the figure below.



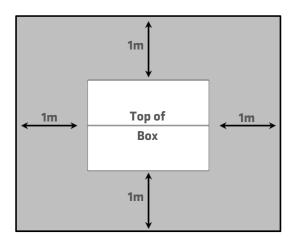




Unpacking

Space Required

The image below shows the minimum space required to unpack the generator from its shipping box.

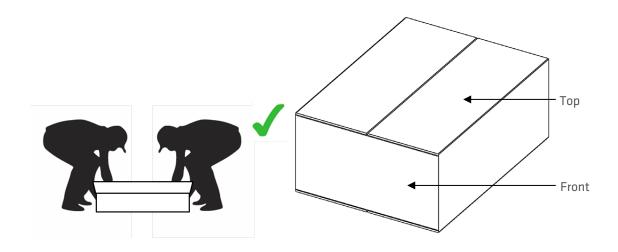


Unboxing

The top of the shipping box should be carefully opened and the cardboard insert removed.

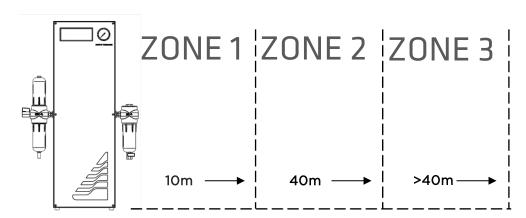
The generator weighs 20 kg max and as such Peak recommends a two-man lift. Ensure safe lifting practices are adhered to.

All packaging should be retained for future transit.



Tubing lengths

Tubing sizes should be chosen with accordance to the diagram below.

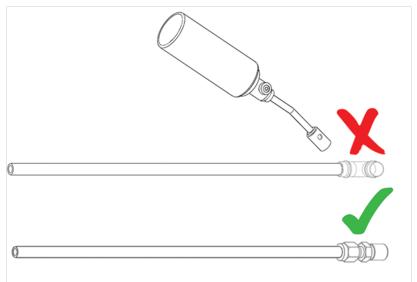


Zone	Distance from Instrument	Tubing Thickness OD/ID mm (Inches)
1	Up to 10m	6mm/4mm (1/4" 3/16")
2	Up to 40m	10mm/8mm (3/8" 5/16")
3	Over 40m	Consult Peak Scientific



The diameter of the tubing which will be connected to the gas outlet is important and is determined by the length of tubing required. Failure to follow these recommendations could lead to accelerated compressor wear.

Copper Tubing



Soldering may lead to contamination. Compression fittings recommended.

Peak Scientific UK

Fountain Crescent Inchinnan Business Park Inchinnan PA4 9RE Scotland, UK

Tel: +44 (0)141 812 8100 Fax: +44 (0)141 812 8200

Peak Scientific Germany

Herriotstrasse 1 60528 Frankfurt

Germany

Tel: +49 (0)69 677 33 490 Fax: +49 (0)69 677 33 200

Peak Scientific Taiwan

4F.-6, No.736 Zhongzheng Rd. Zhonghe Dist. New Taipei City

Tel: +886 2 8226 2383 Fax: +886 2 8226 9499

Peak Scientific North America

19 Sterling Road Suite #1 Billerica, MA 01862

USA

Tel: +1 866 647 1649 **Fax:** +1 978 608 9503

Peak Scientific China

Room 606 Building 1 Lane 2277 Zuchongzhi Road Pudong New Area Shanghai 201203. China

Tel: +86 21 5079 1190 Fax: +86 21 5079 1191

Peak Scientific Brazil

Peak Scientific Brasil Av. Quieroz Filho 1700 - torre Sunny-Conj. 602 São Paulo SP Brasil

Tel: +1 866 647 1649

Peak Scientific India

202, Amsri Shamira Old Lancer Line Opp. St. Mary's Degree College S.D. Road Secunderabad 500 025, India

Tel: +91 40 2780 0663 **Fax:** +91 40 2780 0663

Peak Scientific Mexico

Solon 352 Col. Los Morales Polanco 11530 Mexico, D.F.

Mexico

Tel: +1 866 647 1649 Fax: +1 978 608 9503

Peak Scientific Japan K.K.

2-7-56, 2F Fuji Building 28 Kita Aoyama, Minato-Ku Tokyo, Japan 107-0061

Tel: +81 3-6864-0468

Peak Scientific Africa

PO Box 478 Somerset Mall 7137

South Africa

Tel: +27 (0)2185 16542 Fax: +27 (0)8654 64473

Peak Scientific Australia

PO Box 65 Belmont Victoria 3216

Australia

Tel: +61 1300 965 352

Peak Scientific Singapore

3 Science Park Drive #03-14 The Franklin Science Park Drive 1 Singapore, 118223

Tel: +65-6777 1966 **Fax:** +65-6777 1978