Application Note



SPME/HPLC Interface Combines Fast Sample Extraction with Efficient Analysis for Explosives

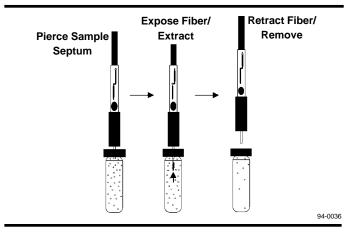
The SPME/HPLC interface enables HPLC analysts to take advantage of the time and solvent savings offered by SPME. Through the interface, mobile phase contacts the SPME fiber, removes the adsorbed analytes, and delivers them to the column for separation. Analytes can be desorbed in a moving stream of mobile phase (dynamic desorption), or the fiber can be soaked in mobile phase for a specific period of time before the material is injected onto the column (static desorption). Using the technique to analyze explosives residues in water provided peaks that were symmetric, sharp, and easily discerned, indicating efficient transfer from the SPME fiber to the HPLC column.

Key Words:

• sample preparation • SPME • explosives

Solid phase microextraction (SPME)⁺ has rapidly been established among the practical alternatives for sample preparation for gas chromatography. Because virtually no solvent is used (Figure A), SPME saves preparation time and preparation costs, and often improves the limits of detection in an analysis. Many analytes that can be analyzed by GC have proven to be effectively extracted by

Figure A. Analyte Extraction by SPME



SPME. However, many weakly volatile or thermally labile compounds cannot be analyzed by GC. Pharmaceutical compounds, polynuclear aromatic hydrocarbons, and numerous other analytes are more effectively monitored by HPLC but, until the introduction of the SPME/HPLC interface, there was no simple way to introduce analytes extracted by SPME onto an HPLC column. The SPME/HPLC interface, developed at Supelco, enables HPLC analysts to take advantage of the time and solvent savings offered by SPME. The interface consists of a six-port injection valve and a desorption chamber (Figure B) that replaces the injection loop in the HPLC system. Easily installed and removed, the desorption chamber includes a PEEK needle guide, a stainless steel body and compression cap, a double-tapered VESPEL® ferrule, and a sealing clamp. The SPME fiber is introduced into the desorption chamber under ambient pressure when the injection valve is in the "load" position. After the SPME fiber is inserted through the ferrule, the unit is made leak-tight by closing the clamp and compressing the ferrule against the SPME fiber or the mobile phase are stainless steel or VESPEL.

In SPME/GC, analytes are thermally desorbed from the SPME fiber in the heated injection port. The SPME/HPLC interface enables mobile phase to contact the SPME fiber, remove the adsorbed analytes, and deliver them to the column for separation. Analytes can be removed in a moving stream of mobile phase (dynamic desorption) or, when analytes are more strongly adsorbed to the fiber, the fiber can be soaked in mobile phase or another, stronger solvent for a specific period of time (e.g., 1 minute) before the material is injected onto the column (static desorption). In experiments to date with our current selection of bonded phase SPME fibers, neither desorption technique was detrimental to the fiber. Pressures to approximately 5400psig did not cause leaks at the double-tapered ferrule.

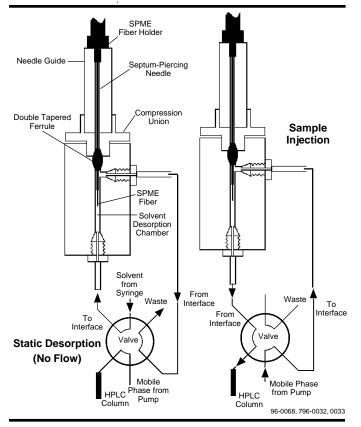
Analysts at the University of Waterloo (Ontario, Canada) effectively extracted and analyzed polynuclear aromatic hydrocarbons (1) and nonylphenol ethoxylate surfactants (2) using SPME/ HPLC. Chemists in Supelco laboratories evaluated the practicality of the technique for monitoring explosives residues in water. They used an SPME fiber with a 65µm polydimethylsiloxane/ divinylbenzene coating to extract explosives from water containing 27% sodium chloride (20 minutes, rapid stirring). After inserting the fiber into the SPME/HPLC interface, and with the injection valve in the "load" position, they filled the desorption reservoir with 200µL of 50:50 acetonitrile:water, allowed the fiber to soak in the solvent for 1 minute, then switched the valve to the "inject" position and began integration. After 10 minutes, the valve was returned to the "load" position, the desorption chamber was flushed and refilled, using 500µL of 50:50 acetonitrile:water (200µL remains in the interface), and the SPME fiber was removed. After a 1-minute air drying period, the fiber was ready to use for the next extraction.

•SPME technology is licensed exclusively to Supelco. US patent pending; European patent #05 23092.



ISO 9001 registered





The analysis was performed on a 15cm x 4.6mm ID SUPELCOSIL[™] LC-8 column (3µm particles). Peaks for the analytes, present in the water sample at 50ppb each, were symmetric, sharp, and easily discerned, indicating efficient transfer from the SPME fiber to the HPLC column (Figure C).

If your HPLC analyses call for time-consuming and expensive solvent-based extractions, SPME may very well prove to be a better approach. Several investigators have already established that SPME can be effective for monitoring drugs and drug metabolites in biological fluids (for an example – amphetamines in urine – ask for free Application Note 83), and we feel the new SPME/HPLC interface will accelerate the development of new pharmacological and food and beverage applications.

References

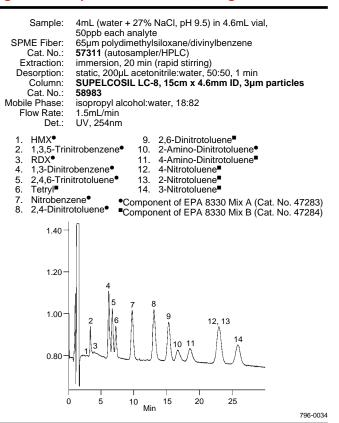
- 1. Chen, J. and J. Pawliszyn, Anal. Chem. 67: 2530-2533 (1995)
- Boyd-Boland, A.A. and J.B. Pawliszyn, SPME Coupled with HPLC for the Analysis of Nonylphenol Ethoxylate Surfactants in Water. For information, contact the authors at The Guelph-Waterloo Centre for Graduate Work in Chemistry, University of Waterloo, Waterloo, Ontario, Canada N2L 3G1.

References not available from Supelco.

Trademarks

SUPELCOSIL — Sigma-Aldrich Co. Rheodyne — Rheodyne, Inc. Valco — Valco Instruments Co., Inc. VESPEL — E.I. du Pont de Nemours & Co., Inc.

Figure C. Explosives in Water, Using SPME/HPLC



Ordering Information:

Description	Cat. No.
SPME/HPLC Interface with Valco [®] valve with Rheodyne [®] valve	57350-U 57353
SPME Holder (Autosampler/HPLC)*▲	57331
SPME Fiber 65µm polydimethylsiloxane/divinylbenzene, pk. of 3 For HPLC▲	57311
SUPELCOSIL LC-8 HPLC Column 15cm x 4.6mm ID, 3µm particles	58983
Explosives Standards Formulated for US EPA Method 8330, 100µg/mL each analyte in acetonitrile EPA 8330 Mix A (8 analytes), 1mL	47283
EPA 8330 Mix B (6 analytes), 1mL	47284

*First time SPME users must order an SPME fiber holder in addition to SPME fibers. The holder is reusable indefinitely. To see our complete selection of nonpolar, intermediate polarity, and polar SPME fibers, refer to the Supelco catalog.

Also used with Varian 8100/8200 AutoSampler.

Note 98

ASE

For more information, or current prices, contact your nearest Supelco subsidiary listed below. To obtain further contact information, visit our website (www.sigma-aldrich.com), see the Supelco catalog, or contact Supelco, Bellefonte, PA 16823-0048 USA.

ARGENTINA - Sigma-Aldrich de Argentina, S.A. - Buenos Aires 1119 AUSTRALIA - Sigma-Aldrich Pty. Ltd. - Castle Hill NSW 2154 AUSTRIA - Sigma-Aldrich Handels GmbH - A-1110 Wien BELGIUM - Sigma-Aldrich N.V./S.A. - B-280 Bornem BRAZIL - Sigma-Aldrich Quimica Brasil Ltda. - 01239-010 São Paulo, SP CANADA - Sigma-Aldrich Canada, Ltd. - 2149 Winston Park Dr., Oakville, ON L6H 6J8 CZECH REPUBLIC - Sigma-Aldrich N.V./S.A. - B-280 Bornem BRAZIL - Sigma-Aldrich Denmark A/S : OKZ-665 Vallensbeak Strand FRANCE - Sigma-Aldrich Finland/VA-Kemia Oy - FIN-00700 Helsinki FRANCE - Sigma-Aldrich Chimie - 38297 Saint-Quentin-Fallavier Cedex GERMANY - Sigma-Aldrich Chemie GmbH - D-82041 Deisenhofen GREECE - Sigma-Aldrich (n.m.) Ltd. - Hioto Sigma-Aldrich Japan K.K. - Chuo-ku, Tokyo 103 KOREA - Sigma-Aldrich Ireland Ltd. - Dublin 24 ISRAEL - Sigma-Aldrich (M) Sdn. Bhd. - Selangor MEXICO - Sigma-Aldrich s.r.l. - 20151 Milano JAPAN - Sigma-Aldrich Japan K.K. - Chuo-ku, Tokyo 103 KOREA - Sigma-Aldrich Ressia - Seoul MALAYSIA - Sigma-Aldrich (M) Sdn. Bhd. - Selangor MEXICO - Sigma-Aldrich Guimica S.A. - de C.V. - 50200 Toluca NETHERLANDG - Sigma-Aldrich Chemie BV - 3330 AA Zwijndrecht NORWAY - Sigma-Aldrich Norway - Torshov - N-0401 Oslo POLAND - Sigma-Aldrich Ryszia - Noscow 103062 SINCAPORE - Sigma-Aldrich Pte. Ltd. SOUTH AFRICA - Sigma-Aldrich (pty) Ltd. - Jet Park 1459 SPAIN - Sigma-Aldrich Quimica, S.A. - 28100 Alcobendas, Madrid SWEDEN - Sigma-Aldrich Sweden AB + 135 70 Stockholm SWITZERLAND - Supelco - CH-9471 Buchs UNITED KINGDOM - Sigma-Aldrich Company Ltd. - Poole, Dorset BH12 40H

Supelco is a member of the Sigma-Aldrich family. Supelco products are sold through Sigma-Aldrich, Inc. Sigma-Aldrich warrants that its products conform to the information contained in this and other Sigma-Aldrich publications. Purchaser must determine the suitability of the product for a particular use. Additional terms and conditions may apply. Please see the reverse side of the invoice or packing slip.