Automating Sample Preparation for LCMS with Shimadzu's **CLAM-2000** SERIES

POWER

FULLY AUTOMATED SAMPLE PREPARATION MODULE FOR LOWS

CLAM-2000







Conventional LCMS sample

pretreatment for forensic samples, such as blood, urine, tissues, and oral fluid, typically involves a manual or semi-automatic process that can take many hours. These methods are time-consuming, expensive and vulnerable to error—but they were the only option available to forensic laboratories.



The Shimadzu

CLAM-2000 SERIES

- Fully automates sample preparation
- Minimizes human error
- Increases laboratory efficiency by allowing users to directly place the sample in the system



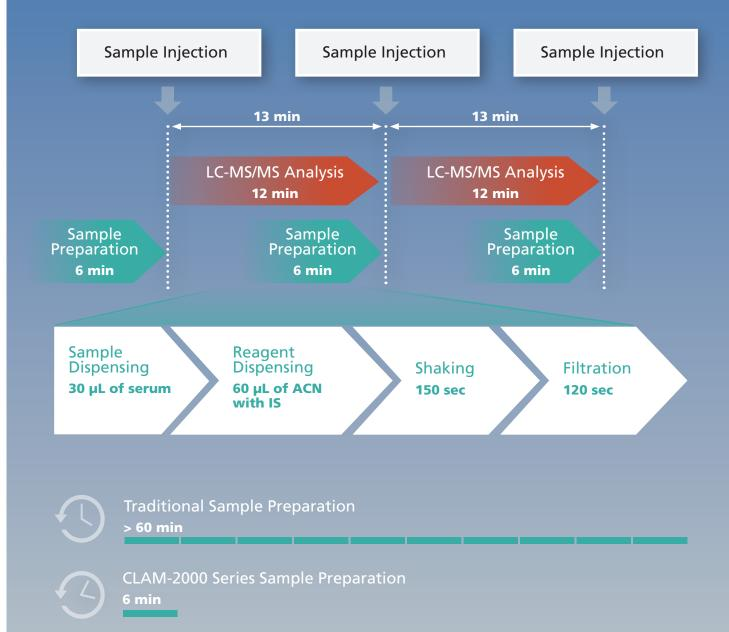
SHIMADZU

CLASS : 200

The CLAM-2000 series provides a **fully automated sample preparation module** that can be integrated with a Shimadzu LCMS analyzer. It was the first system in the world to fully integrate sample prep automation for LCMS workflows, from pretreatment of the sample to chromatographic analysis. Once sample preparation is complete, the CLAM-2000 series delivers the sample to the LC autosampler for injection, removing the need for any human intervention.

The CLAM-2000 series can accept up to **60 samples at a time**, making it the perfect solution for labs of all sizes. An intuitive, easy-to-use interface ensures rapid and reliable operations. Each sample is processed successively in parallel, allowing the system to keep up with current LCMS methods. A fully automated platform helps you speed up analysis, minimize labor costs and greatly reduce human error and contamination.

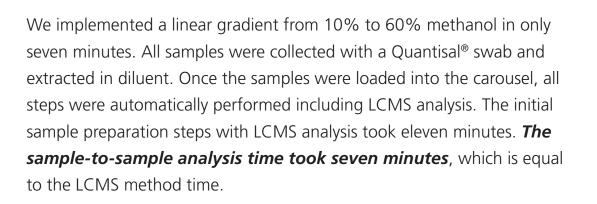
Seamless Integration of Sample Preparation and LC-MS/MS Analysis



Fully Automated Sample Preparation & LCMS Analysis of Drugs in Oral Fluid

Using the CLAM-2000 series, we developed a fast, reliable method for oral fluid analysis. To test the method, we integrated the CLAM-2000 series with a Shimadzu Nexera LC system and a Shimadzu LCMS-8050 triple quadrupole mass spectrometer.





The developed method enabled us to perform fully automated sample preparation, LC separation and MS analysis of 122 drugs and deuterated internal standards. For this analysis, we achieved percent relative standard deviations of ~10% or less for all compounds. The results *demonstrated the effectiveness and high reproducibility* of this method.





Analysis of Illicit Drugs in Multiple Tissue Matrices Using the CLAM-2000 Series

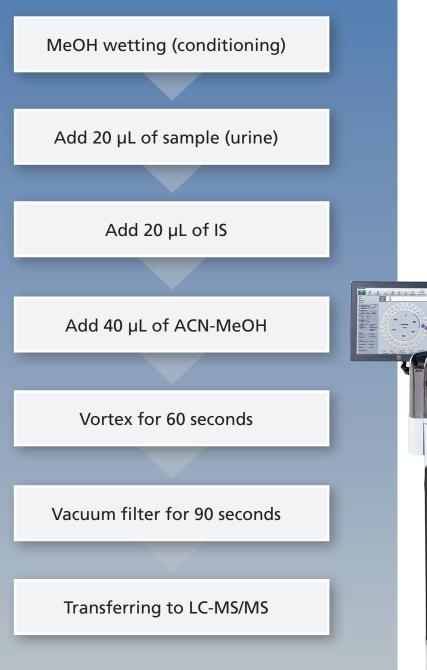
The accurate detection of illicit drugs in tissue samples is crucial in forensic science. In many cases, analysis of drugs from various matrices can be vital in determining the cause of death or events that occurred before death. Fully automated sample preparation modules like the CLAM-2000 series *help improve the efficiency and accuracy* of this type of analysis.

Using the CLAM-2000 series, we developed a method for analyzing drug concentrations in tissue samples. We analyzed a total of **15 analytes** and **4 internal** standards, which are shown in the table to the right. These were run in duplicate in whole blood, liver, brain, spleen and muscle. Linear ranges for most compounds were 10 ng/ML – 1000 ng/mL with a five-point calibration curve in each matrix. The results demonstrated very good linearity for all of the compounds.

Target Compounds and Internal Standards Morphine-d3 Morphine Hydromorphone Codeine 6-AM Hydrocodone-d3 Hydrocodone 7-Aminoclonazepam Fentanyl Buprenorphine Lorazepam Clonazepam Nordiazepam Alprazolam-d5 Aplrazolam THC-COOH THC-d3 Delta-9-THC THC-OH

Online Sample Pretreatment and LC-MS/MS Analysis for Screening & Quantitation of Illicit Drugs in Urine

The CLAM-2000 series can be used in a variety of forensic applications. One example is analyzing illicit and prescription drugs in forensic samples such as urine and serum. Typical automated workflow of urine sample via protein crash and adding internal standard (IS) for LC-MS/MS.



We developed a fully automated method of sample pretreatment and quantitation for illicit drugs in human urine. This method was performed using the Shimadzu *CLAM-2000 series* combined with a Shimadzu *LCMS triple quadrupole system*. MRM transitions were monitored for 18 illicit drugs and 14 isotope-labeled internal standards.

The CLAM-2000 series made it possible to automatically prepare and analyze the samples. *Hands-free automation* streamlined the entire process, from reagent mixing and filtration to dispensing solvents and derivatization. An automated batch-run program was also used to perform sample pretreatment and analysis simultaneously. The figure on the left shows the automated workflow we created to test the method.

÷.....

Method performance was evaluated based on linearity, accuracy, specificity and process efficiency. Reliable quantitation accuracy was obtained for all drugs, except methadone at 20 ng/mL with an accuracy of 130%. The results of the linearity test were R² greater than 0.995 for the 18 illicit drugs, with samples ranging from 20 ng/mL to 200 ng/mL in urine. Process efficiency was between 62~122% for all analytes except norbuprenorphine, morphine, MAM and methadone.

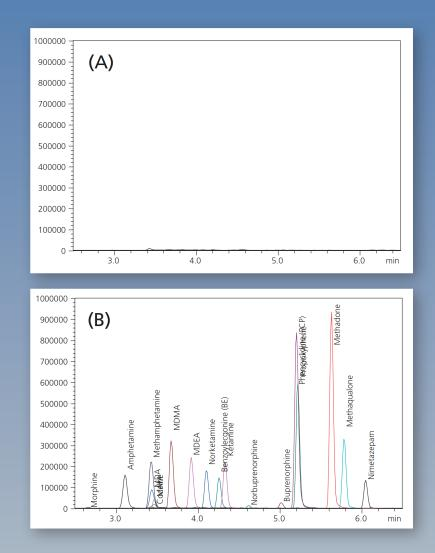
We also found that the method offers high specificity, as indicated by the results in the figure to the right. This figure shows the confirmation criteria for each target, including quantifier MRM peaks and retention times. The CLAM-2000 series delivered the *high-quality results* needed for precise detection of illicit drugs in urine.

Shimadzu's CLAM-2000 series automates and integrates sample preparation, *increases laboratory efficiency* and *prevents sample contamination*—all while providing high accuracy and sensitivity. When paired with an LCMS system, it offers a complete sample preparation and analysis solution for forensic laboratories.



To learn more about how Shimadzu can help you optimize your forensic analysis, visit *www.InvestigateYourLab.com*.

Total MRM chromatograms of (A) blank urine and (B) spiked urine with eighteen illicit drugs (200 ng/mL).



To learn more about how Shimadzu can help you optimize your forensic analysis, visit www.InvestigateYourLab.com



7102 Riverwood Drive, Columbia, MD 21046, USA Phone: 800.477.1227 / 410.381.1227 www.ssi.shimadzu.com

For Research Use Only. Not for use in diagnostic procedures.